# Instrumentation system analysis for Structural Health Monitoring applied in Song-do M1 Campus Town project

\*Hak-Bo Shim<sup>1)</sup>, Ji-Young Kim<sup>2)</sup>, Hyun-Soo Jeon<sup>3)</sup>, Jae-Wook Yoo<sup>4)</sup>, Sung-Hoon Jang<sup>5)</sup> and Joo-Ho Lee<sup>6)</sup>

<sup>1), 3), 4), 5), 6)</sup> Research & Development Institute, Lotte E&C, Seoul 06527, Korea <sup>2)</sup> Daewoo E&C, Architectural Engineering Research Team, Suwon-si 16297, Korea <sup>1)</sup> <u>hbshim@lottenc.com</u>

### ABSTRACT

Structural Health Monitoring(SHM) has been considered to provide information on the current state of structures by measuring structural static and dynamic responses. SHM could be also used to provide reliable information about the performance of the system during blast, earthquake and typhoon. Effective sensors will help to make monitoring of structures with a proper array of sensors economically practical. To realize SHM system with suitable sensors, it needs to be designed considering both the characteristics of the smart sensor and the structures to be monitored. This paper is studied on the instrumentation system and the monitoring program for SHM system with server system, data logger system, monitoring program for PC and mobile applied in Song-do M1 Campus Town project.

### 1. INTRODUCTION

The objectives of the SHM system are to monitor the building responses and external loadings. SHM developed methods for analyzing complex structures and assemblages subjected to a variety of static and dynamic loadings.<sup>1)</sup> To realize SHM system with smart sensors, it needs to be designed considering both the characteristics of the smart sensor and the structural monitoring.<sup>2),3)</sup> This paper is studied on the instrumentation system and the monitoring program for SHM system with server system, data logger system, monitoring program for PC and mobile applied in Song-do M1 Campus Town project.

<sup>&</sup>lt;sup>1)</sup> Senior Researcher. Ph. D

<sup>&</sup>lt;sup>2)</sup> Chief Researcher. Ph. D

<sup>&</sup>lt;sup>3)</sup> Senior Researcher.

<sup>&</sup>lt;sup>4)</sup> Senior Researcher.

<sup>&</sup>lt;sup>5)</sup> Chief Researcher. P.E.

<sup>&</sup>lt;sup>6)</sup> General Manager. Ph. D. P.E.

## 2. STRUCTURAL HEALTH MONITORING SYSTEM

Figure 2.1 present the structural health monitoring system for Song-so M1 Campus Town project. Monitoring items and corresponding details are summarized in table 2.1 and 2.2. Monitoring items are GPS displacement, acceleration, strains, wind velocities and corresponding wind direction. Work scopes for Song-do M1 Campus Town project is nonlinear structural analysis to evaluate structural performance, alert levels, contingency plan, development of maintenance program and mobile application.

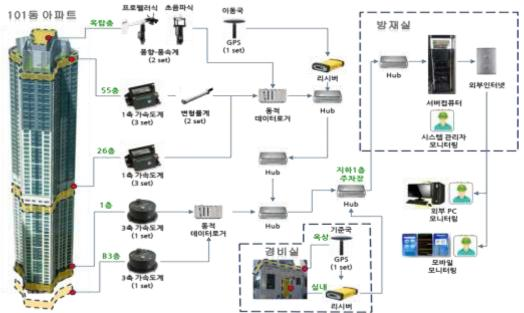


Fig. 2.1 Structural health monitoring system for Song-do M1 Campus Town project

Table. 2.1 Selisors and equip				
Sensors and equipment	Quantity	local situation Purpose		
Anemometer of ultrasonic type (86000)	1set	Roof	Wind speed and direction	
Anemometer of propeller type (05103V)	1set	Roof Wind speed and direction		
GPS Antenna	1set	Roof	Displacements of building	
	1set	The roof of the security offices.		
GPS Receiver	1set	55floor TPS room		
	1set	The roof of the security offices.	Displacements of building	
1axis Accelerometer(ES-U2)	3set	55floor TPS room, AV/PS room	Duilding aitheation	
	3set	26floor TPS room, AV/PS room		
3axis Accelerometer(ES-T)	1set	1 floor TPS room	Cround withoution	
	1set	Base 3floor PIT room	Ground vibration	
Strain(KM-100B)	2set	55floor Core beam	Strain measurements	
Dynamic data logger(DS-NET)	1set	55floor TPS room	S room Measurement data collection	

Table. 2.1 Sensors and equipment

#### The 2016 World Congress on Advances in Civil, Environmental, and Materials Research (ACEM16) Jeju Island, Korea, August 28-September 1, 2016

1set		1set	1floor TPS room			
Table. 2.2 Installation system						
Devision	Anemome	er	GPS	Acce	lerometer	Strain transducer
Data sampling	10Hz		100Hz			
Storage cycle	1 minute		1 hour	1hour		our
Storage time	1 minute		10 minute	10minute		inute
Result	Average wind direction of 1 minute	of	10 minute data		minute eleration	Strain
Level trigger condition	Wind 17m/s e	xceed	X-axis : 50mm Y-axis : 40mm Z-axis : 35mm exceed	0.02 Seisn	erometer : g exceed nograph : g exceed	1000um/n exceed
Level trigger storage time	1minut		10minut			
Storage file	Txt file		CSV file			
Analysis	Wind speed direction		Signal through analysis of coordinate transformation/ Displacement of top floor.	of strue	Frequency cture/Mode be factor	Regional strain measurement

Detailed structural conditions should be reliably identified through analysis of measured data. The SHM unit is equipped with sensors, a data logger and an analysis computer.(Fig. 2.2 and 2.3) The evaluated information can be directly provided to clients using wire or wireless data transmission.

		2000	
1axis accelerometer	3axis accelerometer	Strain Transducer	
(Model : ES-U2)	(Model : ES-T)	(Model : KM-100B)	
	GPS antenna		
HUB (Model : HP-1405-5)	(Model : Zehpyr Geodetic Mark 2 Antenna)	Anemometer (Model : 86000)	

#### The 2016 World Congress on Advances in Civil, Environmental, and Materials Research (ACEM16) Jeju Island, Korea, August 28-September 1, 2016

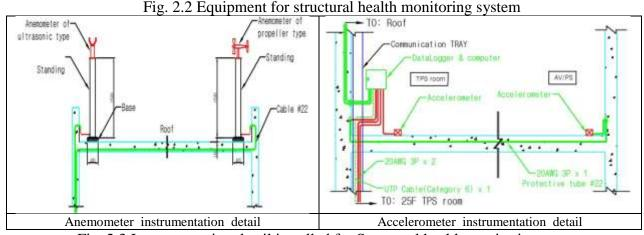


Fig. 2.3 Instrumentation detail installed for Structural health monitoring system

Errors in SHM system are originated from not only the monitoring system itself but also from external environmental effects. It is required to compensate for environmental effects by performing test operation, after installation of SHM is completed.<sup>4),5)</sup> Reliable safety managements during construction can be achieved based on measured data. Engineers can check current monitoring values, retrieve raw data and summary files, view graphs of measured data in any PC where the monitoring program is installed. Alarm signals appear when excessive structural behaviors and external loads are detected in Song-do M1 Campus Town project.(Fig. 2.4)

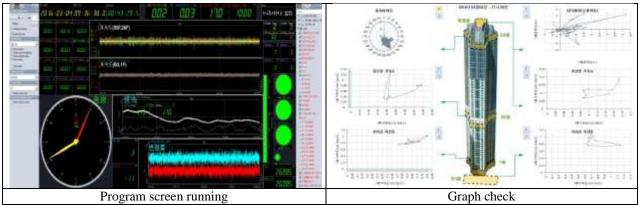


Fig. 2.4 Program screen running and graph check for Structural health monitoring system

## 3. CONCLUSIONS

Uniaxial force balance accelerometer needs to provide on scale recording of earthquake motions at near-fault locations and in a wide variety of structure types. Because it is extremely low-noise, it can detect motions of the ambient vibration field at most urban site from DC to 200Hz. It needs to allow simple field calibration and reduce processing confusion. A wide range of data logo modules is available to support almost any type of input and output signals. These multi-function modules can be combined in countless ways, provide top-notch data recording and process control. Popular connector options enable convenient sensor connection and in combination with the

The 2016 World Congress on Advances in Civil, Environmental, and Materials Research (ACEM16) Jeju Island, Korea, August 28-September 1, 2016

easy-to-use software this ensures a time saving system setup. Optic LAN also is a very expensive but there is no limit on the interval. And in the case of hub, wire interval can be installed generally until the 100m. GPS is affected by accuracy of the atomic clock. So the price of GPS is various in accordance with accuracy. Finally, the work scopes and budget of items can be proposed after request of client. But based on the measurement data, effective sensors will help to make monitoring of structures with a suitable array of sensors economically practical.

### REFERENCES

- Casas, J.R. and Aparicio, A.C. (1994). Structural damage identification from dynamictest data. Journal of Structural Engineering, 120(8), 2437-2450.
- Arici, Y. & Mosalam, K. M. (2003). "Modal analysis of a densely instrumented building using strong motion data." Proceedings of Int. Conference on Applications of Statistics & Probability in Civil Engineering, San Francisco, CA., 419-426.
- Ou, J. P., Li, H. W., Xiao, Y. Q., & Li, Q. S. (2005). "Health dynamic measurement of tall building using wireless sensor network." Proceedings of SPIE - Smart Structures and Materials, 5765(1), 205-215.
- Lynch, J. P. (2006). "Design of a wireless active sensing unit for localized structural health monitoring." Structural Control and Health Monitoring, in press.
- Ji Young Kim, et. Al (2009), "Calibration of analytical models to assess wind-induced acceleration responses of tall buildings in serviceability level", Engineering Structures, 31(9), 2086-2096